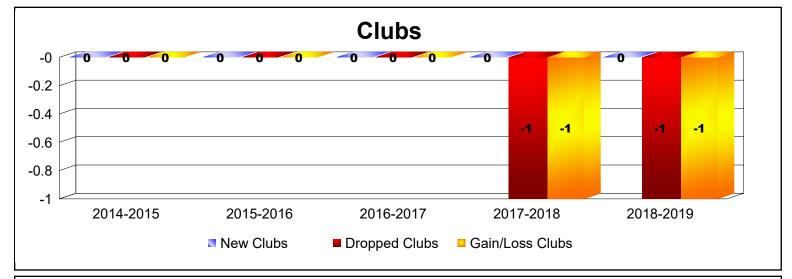
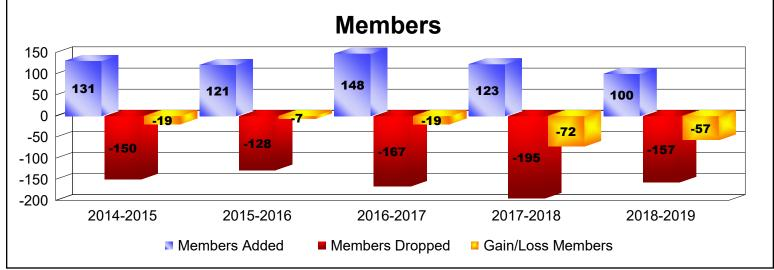
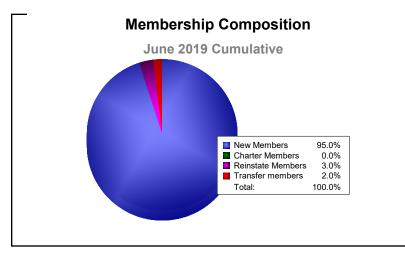
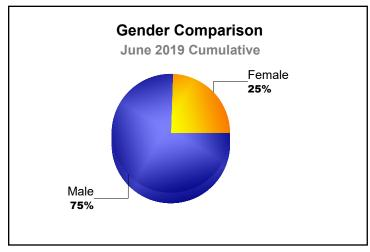
District 3 NW As of June 2019 Cumulative

Year	New Clubs	Dropped Clubs	Gain/ Loss Clubs	New Members	Charter Members	Reinstate Members	Transfer Members	Total Member Added	Total Members Dropped	Gain/ Loss Members
2014-2015	0	0	0	123	0	6	2	131	-150	-19
2015-2016	0	0	0	113	0	7	1	121	-128	-7
2016-2017	0	0	0	137	1	4	6	148	-167	-19
2017-2018	0	-1	-1	101	0	11	11	123	-195	-72
2018-2019	0	-1	-1	95	0	3	2	100	-157	-57
Average	0	0	0	114	0	6	4	125	-159	-35









MBR0065 Page 1 of 1 10/23/2019 1:29:21PM